

1- Full pallet feature & appropriate handling means

1.1-Maxeon line: Residential

MAXEON 3 104C-res	MAXEON 3 112C-res	MAXEON 6- AC 66C-res		
174x109x122 cm	185x109x125 cm	192x108x127 cm		
538 kg	580 kg	612 kg		
26 pv /pallet Horizontal Sunny side up Plastic corner 28 pallets -728 pv / truck Double stack with air bags	26 pv /pallet Horizontal Sunny side down Plastic corner 28 pallets -728 pv / truck Double stack with air bags With forklift or Tail lift allowed if no double stack	25 pv /pallet Horizontal Sunny side down Plastic corner 25 pallets -625 pv / truck Double stack with air bags Last pallet single		
Unloading the pallet from the top of the truck with a crane is forbidden (for safety reasons) Unloading manually the panel from the truck is not appropriate (for safety reasons)				
Standard forks regardless of pallet side Check beforehand the load capacity of the equipment able to carry the pallets weight				
	174x109x122 cm 538 kg 26 pv /pallet Horizontal Sunny side up Plastic corner 28 pallets -728 pv / truck Double stack with air bags Unloading the pallet from the Unloading manually the page	104C-RES 112C-RES 112C-RES 1174x109x122 cm 538 kg 185x109x125 cm 580 kg 26 pv /pallet Horizontal Sunny side up Plastic corner In the stack with air bags With forklift or Tail lift allowed if no double stack With air bags Unloading the pallet from the top of the truck with a crane Unloading manually the panel from the truck is not approp		

- For outdoor or indoor use: choose the appropriate handling machine depending on the site situation, the ground condition, the type of truck
- Handle with high care
- Double stacking during transportation can be done for same pallet type only if the pallets are properly blocked and secured with air bags and loading bars to avoid abrupt movements.

1.2-Maxeon line: Commercial

		<i>MAXEON 3</i> 104С-сом	<i>МАХЕОN 5</i> 72С-сом	<i>МАХЕО</i> 6 72С-сом	E/X-series 128C-com	
Drawing						
Pallet dir & weight		174x109x122 cm 538 kg	203x105x120 cm 590 kg	209x108x123 cm 691 kg	212x113x200cm 965 kg	
Packagin method Loading method for full tr	uck	26 pv /pallet Horizontal Sunny side up Plastic corner 28 pallets -728 pv / truck Double stack with air bags	25 pv /pallet Horizontal Sunny side up Plastic corner 25 pallets -625 pv / truck Double stack with air bags	29 pv /pallet Horizontal Sunny side up Plastic corner 24 pallets -696 pv / truck Double stack with air bags	40 pv /pallet Horizontal Sunny side up Stacking pins 12 pallets -480 pv / truck Single stack	
Unloading method		With forklift or Tail lift allowed if no double stack	lift allowed if no double stack Tail lift forbidden			
		Unloading the pallet from the top of the truck with a crane is forbidden (for safety reasons) Unloading manually the panel from the truck is not appropriate (for safety reasons)				
Ground Pallet jack / Forklift		Standard forks regardless of pallet side	Long forks recommended if lifted through the short side			
		Check beforehand the load capacity of the equipment able to carry the pallets weight				

- For outdoor or indoor use: choose the appropriate handling machine depending on the site situation, the ground condition, the type of truck
- Handle with high care
- Double stacking during transportation can be done for same pallet type only if the pallets are properly blocked and secured with air bags and loading bars to avoid abrupt movements.

1.3- Performance line: Residential

		P3 RES 370-390W	P3 RES-AC 370-390W		6 RES 6-415W	P6 RES-AC 375-410W
Drawing						
Pallet dir & weight		176x113x129 cm 675kg	176x113x129 cm 724kg	187x115x126 cm 762kg	185x113x122 cm 788kg	185x113x122 cm 810kg
Packagin method	g	30 pv /pallet Vertical corner sleeves	30 pv /pallet Vertical corner sleeves	34 pv /pallet Vertical plastic corners	36 pv /pallet Vertical corner sleeves	35 pv /pallet Vertical corner sleeves
Loading method		28 pallets 840 pv / truck	28 pallets 840 pv / truck	28 pallets 840 pv / truck	28 pallets 1008 pv / truck	28 pallets 980 pv / truck
for full truck Euro trailer		Double stack With air bags	Double stack With air bags	Double stack	Double stack	Double stack
Unloading method		With forklift (handle with high care) or Tail lift allowed if no double stack				
		Unloading manually the PV from the truck is not appropriate (for safety reasons) Unloading the pallet from the top of the truck with a crane is forbidden (for safety reasons)				
Ground method	Pallet jack /	Standard forks				
	Forklift	Check beforehand the load capacity of the equipment able to carry the pallets weight Check the warning sign's color on the packaging when handling from the long side : red is the glass side Not Glass Side WARNING! GLASS DO NOT HIT FRAGILE WARNING! GLASS DO NOT HIT FRAGILE WARNING! GLASS DO NOT HIT FRAGILE				

- For outdoor or indoor use: choose the appropriate handling machine depending on the site situation, the ground condition, the type of truck
- Handle the pallet and the modules with high care
- Unpack with care: do not cut the horizontal straps before ensuring there are at least 2 people for the operation.
- Horizontal repacking should be done with panels stacked sunny side down on a wooden pallet with adequate dimensions (for transport, it is recommended to stack no more than 11 modules for P3 RES-DC, P3 RES-AC and P6 RES-AC; no more than 21 modules for P6 RES.
- Warning: for P3 RES-AC and P6 RES-AC, the micro inverter is higher than the frame height; handle
 with high care; horizontal repacking should use 7mm spacers (for P3 RES -AC) or 15mm spacers (for
 P6 RES-AC) between modules stacked sunny side down.
- Double stacking during transportation can be done for same pallet type only if the pallets are
 properly secured with loading bars to avoid abrupt movements (air bags are mandatory for P3
 pallets).

1.4- Performance line: Commercial

		P6 com-xs 400-420W	P3 com 405-420W	P6 сом-s-вғ 485-510W	
Drawing					
Pallet dimension & weight		185x113x122 cm 790kg	210x113x114 cm 698kg	220x119x124 cm 1029kg	
Packaging method		36 pv /pallet Vertical corner sleeves	30 pv /pallet Vertical corner sleeves	33 pv /pallet Vertical corner sleeves	
Loading method for full truck Euro trailer		28 pallets 1008 pv / truck Double stack	24 pallets 720 pv / truck Double stack With air bags	22 pallets 726 pv / truck Double stack	
Unloading method		With forklift (handle with high care) or Tail lift allowed if no double stack Unloading manually the PV from the truck is not appropriate (for safety reasons) Unloading the pallet from the top of the truck with a crane is forbidden (for safety reasons)			
Ground method	Pallet jack / Forklift	Standard forks	Long forks recommended if lifted through the short side		

- For outdoor or indoor use: choose the appropriate handling machine depending on the site situation, the ground condition, the type of truck
- Handle the pallet and the modules with high care
- Unpack with care: do not cut the horizontal straps before ensuring there are at least 2 people for the operation.
- Horizontal repacking should be done with panels stacked sunny side down on a wooden pallet with adequate dimensions (for transport, it is recommended to stack no more than 11 modules for P3 COM; no more than 21 modules for P6 COM-XS and P6 COM-S)
- Double stacking during transportation can be done for same pallet type only if the pallets are
 properly secured with loading bars to avoid abrupt movements (air bags are mandatory for P3
 pallets)

2- General rules for PV modules handling and storage



Solar modules must be handled and transported with care Packed modules have to be protected from water (moist cardboard can damage the glass of the module)

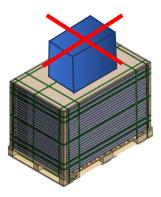




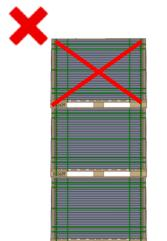


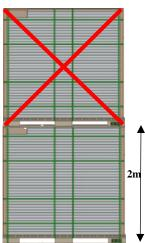
Do not step on the pallet





Do not stack other items on the PV pallet






Triple stack is not allowed Double stack for 2 meters high pallets is not allowed



- -Pallets can be double-stacked only if they have been <u>correctly aligned</u> on one another, placed on the border frame and not pressed against the glass side
- -Pallets can be stored on high racks if the racking load is respected and the racking surface adapted to the pallet dimension



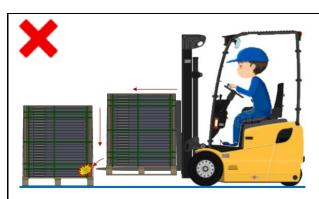
Each module should be handled by two people with appropriate personal protection equipment (e.g. gloves)

Pay attention not to scratch the other modules during the manual handing

For performance series packaging, while removing the vertical panels from the box, ensure that someone maintains the remaining stack inside.

3- Forklift handling precaution

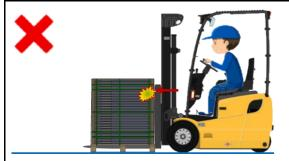
USE FORKLIFT WITH HIGH CARE



Ensure the forks **do not extend** beyond the pallet, as this can cause damage to the next pallet



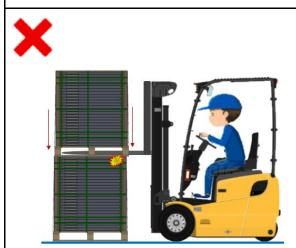
Make sure **not to tilt the fork up** while going through the pallet, doing so may impact the back sheet of the bottom modules or just cut the strapping



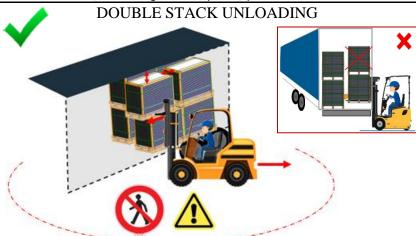
Ensure the backrest of the forklift does not hit the pallet



- 1-Match the length of the forks with the width of the pallet so they do not go further than the pallet width.
- 2-Keep the forks straight.
- 3-Allow gap between backrest and the pallet or apply padding materiel on backrest
- 4-Handle with care, considering the other pallets/ products around



Double stack the pallet with care Gently place the top pallet on the border frame Ensure the forks do not hit the top module while taking them away



- 1-Make sure NOBODY is around while unloading the truck
- 2-Make sure that there is enough space to unload
- 3-Make sure the forks do not extend beyond the pallet (fig.X)
- 4-Unload stacked pallets one by one. (fig.X)
- 5-Shift horizontally the top pallet in order to make space with the pallet next to it. 6-Lift the pallet **taking care not to hit the top of the truck** and drive in reverse. Do
- not turn the pallet halfway into the trailer: move back straight
- 7-Put the pallet on the floor in a calm manner.

4- Delivery checks to be done by the consignee

Please do not sign the delivery note before prior checks to the pallet. Especially, look out for:





- Any footprints
- Torn or drilled cover pad
- Shattered glass



2-SIDES

- Folded edge protector
- Damaged corner pieces
- Shifted module(s)



726566 360 1853604475 22 REFINALS BY MARK STATE OF THE ST



3- WOOD PALLET

- Damaged wood corner piece
- Damaged back pallet planks
- Other significant damage



4- MODULE FRAME (especially bottom)

- Deep scratches
- Bent frame
- Fork knock

In case of visible damage, write detailed remarks on the delivery note and take photos including of the original packaging (in the truck if possible and/or while unpacking the pallet) Without these supporting items in case of module damage, your claim will not be valid. In case of hidden damage, the claim cannot be charged to the carrier after 7 working days from the delivery date.